

YETDA INDUSTRY LTD.

3mm Hi-Bright Red Led Lamps 300SK1G

*3mm with Hi-Bright RED Dice。

*Encapsulated with RED diffused Package。

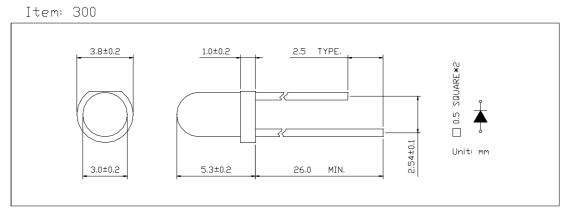
*Long Leads

Absolute Maximum Ratings :

Parameter	Maximum Rating	Unit	
Peak Forward Current	120	mA	
Continuous Forward Current	30	mA	
Operating Temperature Range	- 40 to + 85		
Storage Temperature Range	- 50 to	+ 100	
Lead Soldering Temperature	260 for 3	seconds	
	1.6mm(0.063 inch) from body		

Electro-Optical Characteristics (Ta = 25)

Parameter Radiant	Test Condition	Symbol	Min.	Тур.	Max.	Unit
Forward Voltage	If = 20mA	Vf		1.80	2.20	V
Reverse Current	Vr = 5V	lr			10	uA
Luminous Intensity	If = 20mA	Iv	15	30		mcd
Spectral Bandwidth	If = 20mA	Δ		20		nm
Wavelength	If = 20mA	р				nm
		d		660		nm
Half View Angle	If = 20mA	2 0 1/2		80		deg



Package



YETDA INDUSTRY LTD.

Typical Electro-Optical Characteristics Curve:

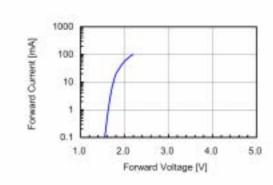
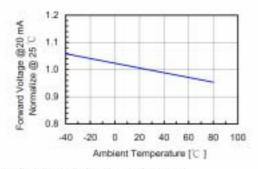


Fig 1. Forward Current vs. Forward Voltage







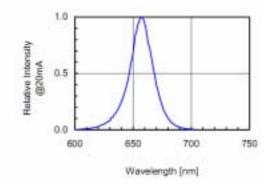


Fig 2. Relative Intensity vs. Forward Current

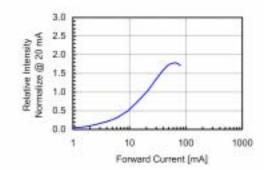
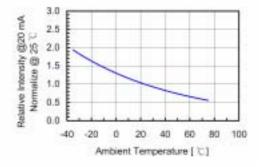
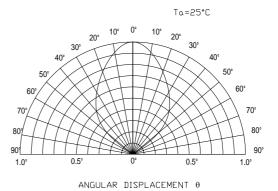


Fig 4. Relative Intensity vs. Temperature







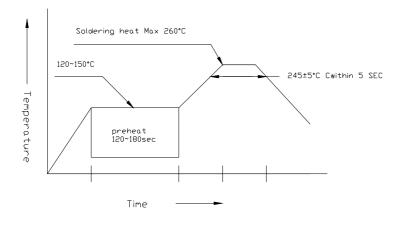
YETDA INDUSTRY LTD.

Soldering:

1. Manual of soldering

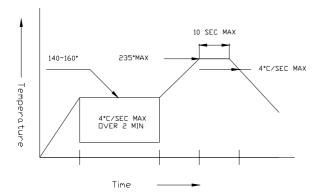
The temperature of the iron tip should not be higher than 260 and Soldering within 3 seconds per solder-land is to be observed 2. DIP soldering (Wave Soldering): Preheating:120 ~150 within 5 sec.260 (Max)

Gradual Cooling (Avoid quenching)



3. Reflow Soldering

Preheating:140 ~160 ±5 ,within 2 minutes. Operation heating:235 (Max)within 10 seconds(Max) Gradual Cooling (Avoid quenching)



Handling:

Care must be taken not to cause to the epoxy resin portion of Yetda LEDS while it is exposed to high temperature.

Care must be taken not rub the epoxy resin portion of Yetda LEDS with hard or sharp article such as the sand blast and the metal hook