

YETDA INDUSTRY LTD.

Q300HCG1G-GF 3mm Green Color LED Lamps

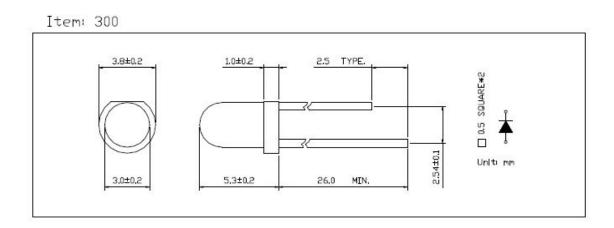
- * 3mm with Super Bright Green Dice.
- * Encapsulated with Green diffused Package with 2 leads.
- * Long Leads

Absolute Maximum Ratings : (Ta=25°℃)

3 \ 7			_			
Parameter	Symbol	Green	Unit			
Power Dissipation	PD	100	mw			
Reverse Voltage	VR	5	V			
Average Forward Current	Laf	30	mA			
Peak Forward Current (Duty=0.1,10KHZ)	IPF	200	mA			
Opertating Temperature Range	Topr	-20°C	to +80 °C			
Storage Temperature Range	Tstg	-40°C	to °C			
		+100				
Lead Soldering Temperature {1.6mm(0.063inch) From Body} 260°C For 3 Seconds						

Electro-Optical Characteristics ($Ta = 25^{\circ}C$)

Parameter	Test Condition	Symbol	Min.	Тур.	Max.	Unit
Forward Voltage	$I_F = 20 \text{mA}$	VF		2.0	2.4	V
Reverse Current	$V_R = 5V$	IR			10	uA
Luminous Intensity	$I_F = 20 \text{mA}$	I_{v}		100		mcd
Wavelength	$I_F = 20 \text{mA}$	λр		573		nm
Viewing Angle	$I_F = 20 \text{mA}$	2 θ 1/2		20		deg



YETDA INDUSTRY LTD.

•Soldering:

1. Manual of soldering

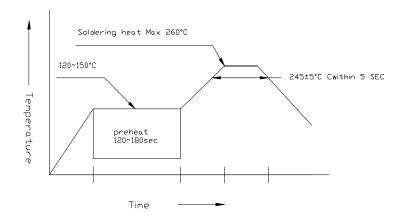
The temperature of the iron tip should not be higher than 260°C and

Soldering within 3 seconds per solder-land is to be observed

2. DIP soldering (Wave Soldering):

Preheating: 120° C ~ 150° C within 5 sec. 260° C (Max)

Gradual Cooling (Avoid quenching)

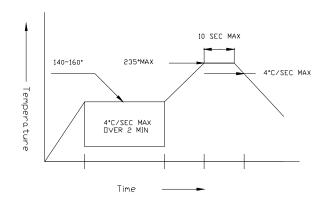


3. Reflow Soldering

Preheating: 140° C ~ 160° C ± 5° C, within 2 minutes.

Operation heating: 235° C (Max) within 10 seconds (Max)

Gradual Cooling (Avoid quenching)



•Handling:

Care must be taken not to cause to the epoxy resin portion of Yetda LEDS while it is exposed to high temperature.

Care must be taken not rub the epoxy resin portion of Yetda LEDS with hard or sharp article such as the sand blast and the metal hook